We laser your world

















COMPANY PRESENTATION

June 18th, 2015

www.elengroup.com

Disclaimer



Certain statements in this slide show, including those addressing the Company's beliefs, plans, objectives, estimates or expectations of possible future results or events, are forward-looking statements. Forward-looking statements involve known or unknown risks, including general economic and business conditions, and conditions in the industry we operate and may be affected should our assumptions turn out to be inaccurate. Consequently, no forward-looking statement can be guaranteed and actual future results, performance, or achievements may vary materially from those expressed or implied by such forward-looking statements. The Company undertakes no obligation about the contents nor to update the forward-looking statements to reflect events or circumstances that may arise after the date hereof.



Summary



- 1. LASERS AND LASER APPLICATIONS
- 2. THE GLOBAL LASER MARKET
- 3. EL.EN. GROUP
- 4. Q1 2015 FINANCIAL RESULTS
- 2015 GUIDANCE





Lasers and Laser Applications



LASER

Light Amplification by Stimulated Emission of Radiation

MEDICAL LASER Systems





INDUSTRIAL LASER Systems



Medical Applications



MEDICAL

MEDICAL

Aesthetic Applications



AESTHETICS

AESTHETICS

Industrial Applications



INDUSTRIAL

INDUSTRIAL

Conservation



CONSERVATION

CONSERVATION



The Global Laser Market



The MEDICAL Laser Market





Market CAGR 2013-2018									
Market segment	North America	Europe	Asia	Latin America	Total				
Energy Devices	6,9%	3,2%	15,3%	9,0%	7,8%				
Skin Rejuvenation	7,3%	5,8%	13,0%	11,8%	8,2%				
Body Contouring	11,3%	6,4%	18,3%	15,7%	12,4%				

Source: Medical Insight, Inc.



The INDUSTRIAL Laser Market

Global market and forecast for high power laser systems by application (by value)

By Value	Global Ma	rket (EUR Mil	CAGR (%)		
	2013	2016	2020	2013-2016	2016-2020
Cutting	2.408	3.014	3.965	7,8	7,1
Welding and Brazing	1.249	1.605	2.231	8,7	8,6
Surface treatment and Other	50	63	86	8,3	8,1
Total	3.707	4.682	6.282	8,1	7,6

Source: Optech Consulting





El.En. Group





Group Overview



High –Tech laser photonics Group

Develops, manufactures and distributes laser sources and laser systems for medical and industrial applications

Know-how based on 30 years stratification of multidisciplinary experience

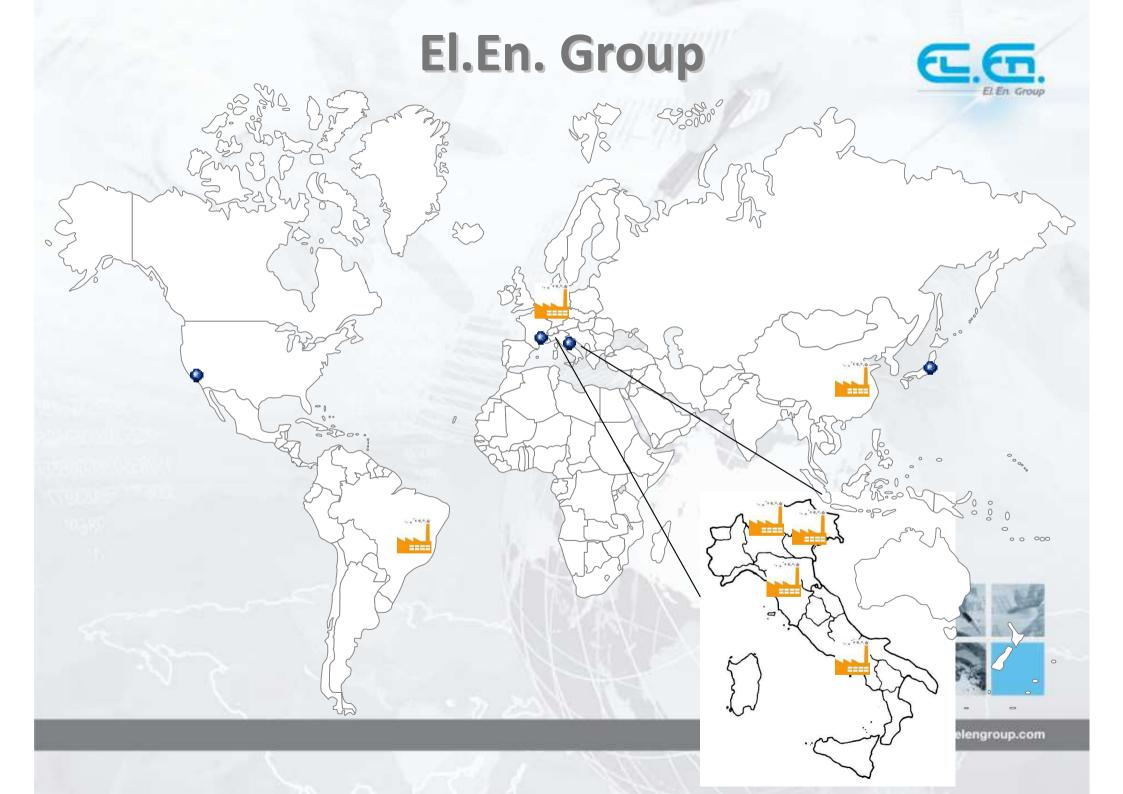
FY 2014: Consolidated Revenues of €180 mln, up 14% YoY

Q1 2015: Consolidated Revenues of €48 mln, up 29% YoY

976 employees

Global positioning





Strategic Strengths



Multidisciplinary and multifacility R&D activity: sources, systems, applications

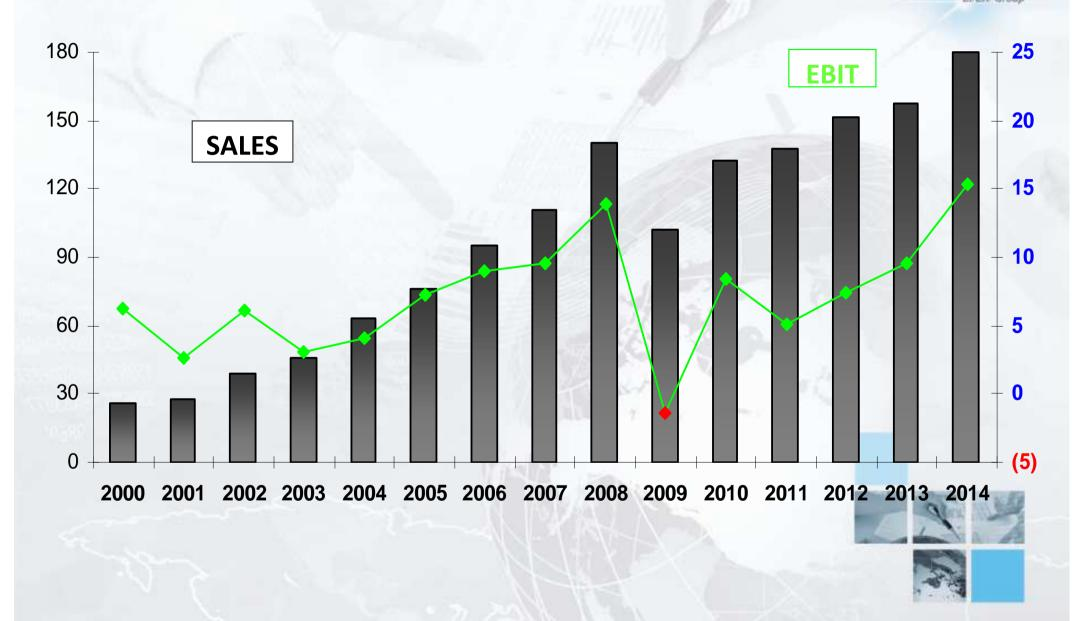
Industrial

✓ Combine High tech laser source development with flexible production facilities in high growth areas

Medical

- ✓ Technological and clinical innovation improving performance and broadening the application scope of our laser systems
- √ Maximize market penetration by multi brand approach
- ✓ Open new market segments by developing innovative applications
- ✓ Leverage worldwide distribution with multi brand approach

Consolidated Revenues and EBIT .



R&D Activity



Clinical trials and validations of new therapeutic laser treatments and research on new applications of laser- tissue interaction

Broadening Mona Lisa Touch Clinical studies

Central role of PHOTOBIOLAB

Clinical studies on cutaneous ulcers

New Pico second laser platform

New dermatological applications

Patents development

Increased power of RF laser sources

Innovative beam delivery and focusing systems





2015 Financial Results



Consolidated P&L



Euro/000	31/03/14		31/03/15		an ser, sincep
	unaudited		unaudited		Var.%
Revenues	37.570	100,0%	48.511	100,0%	29,1%
Gross margin	18.301	48,7%	22.242	45,8%	21,5%
EBITDA	3.446	9,2%	5.301	10,9%	53,8%
EBIT (*)	3.628	9,7%	4.456	9,2%	22,8%
Pretax Income (**)	7.954	21,2%	6.305	13,0%	-20,7%

31/12/14

31/03/15

unaudited

Net financial position

47.116

34.636



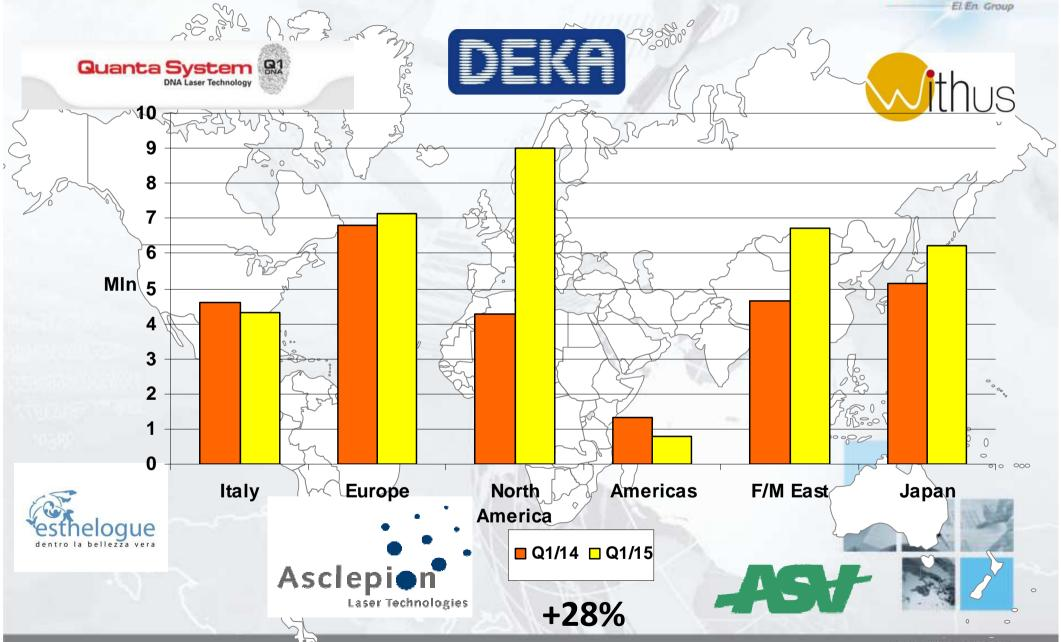




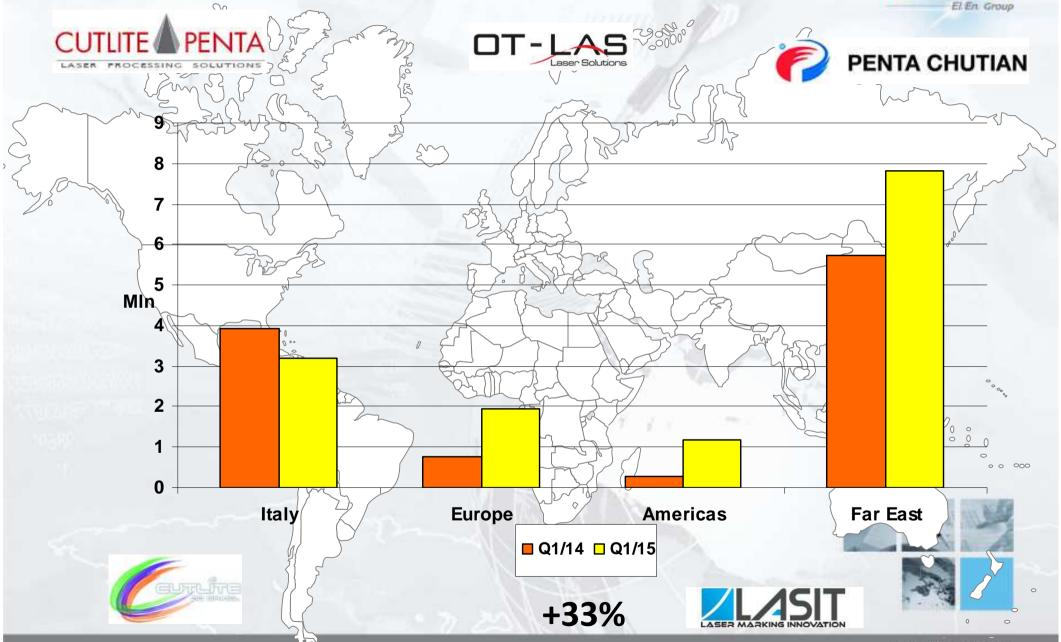
(**) 2014 Total one time and non recurring: +6,0mln of euros on pretax income

^{(*) 2014} Non recurring: +1,5 mln of euros. 2014 EBIT% excluding non recurring: 5,7%

Medical Laser: Breakdown by Area



Industrial Laser: Breakdown by Area





2015 Guidance



2015 forecast



Sales: 200 mln +11%

EBIT: % on Sales and amount to improve on 2014



El.En. SPA



Enrico ROMAGNOLI

Investor Relations Manager

tel. +39 055-8826807

E-mail: finance@elen.it

POLYTEMS HIR SRL

Bianca FERSINI MASTELLONI

Financial Communication

Tel. +39 06-6797849 / +39 06-69923324

E-mail: b.fersini@polytemshir.it

POLYTEMS HIR SRL

Veronica ADRIANI

Press office

Tel. +39 06-6797849 / +39 06-69923324

E-mail: v.adriani@polytemshir.it

